### Biotinylated Human ACE2/ACEH Protein





Description	
Source	Recombinant Biotinylated Human ACE2/ACEH Protein is expressed from HEK293 with His tag and Avi tag at the C-Terminus.
	It contains Gln18-Ser740.
Accession	Q9BYF1-1
Molecular Weight	The protein has a predicted MW of 86.5 kDa. Due to glycosylation, the protein migrates to 95-110 kDa based on Tris-Bis PAGE result.
Endotoxin	Less than 1EU per μg by the LAL method.
Purity	> 95% as determined by Tris-Bis PAGE
	> 95% as determined by HPLC
Formulation and Storage	

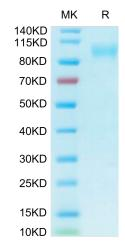
Formulation	Lyophilized from 0.22µm filtered solution in PBS (pH 7.4). Normally 8% trenalose is added as protectant before lyophilization.
Reconstitution	Centrifuge the tube before opening. Reconstituting to a concentration more than 100 µg/ml is recommended. Dissolve the lyophilized protein in distilled water.
Storage	-20 to -80°C for 12 months as supplied from date of receipt20 to -80°C for 3-6 months in unopened state after reconstitution. 2-8°C for 2-7 days after reconstitution. Recommend to aliquot the protein into smaller quantities for optimal storage. Please minimize freeze-thaw cycles.

**Background** 

ACE2 (Angiotensin I Converting Enzyme 2) is a Protein Coding gene. Diseases associated with ACE2 include Severe Acute Respiratory Syndrome and Neurogenic Hypertension. The protein encoded by this gene belongs to the angiotensin-converting enzyme family of dipeptidyl carboxydipeptidases and has considerable homology to human angiotensin 1 converting enzyme. This secreted protein catalyzes the cleavage of angiotensin I into angiotensin 1-9, and angiotensin II into the vasodilator angiotensin 1-7.

### **Assay Data**

### Tris-Bis PAGE

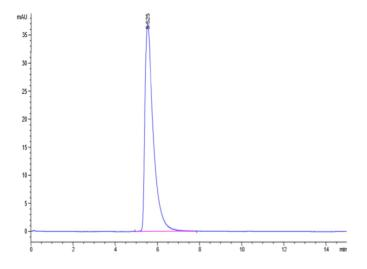


Biotinylated Human ACE2 on Tris-Bis PAGE under reduced condition. The purity is greater than 95%.

**SEC-HPLC** 

# KAGTUS

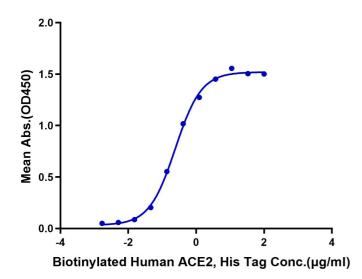
## **Assay Data**



The purity of Biotinylated human ACE2 is greater than 95% as determined by SEC-HPLC.

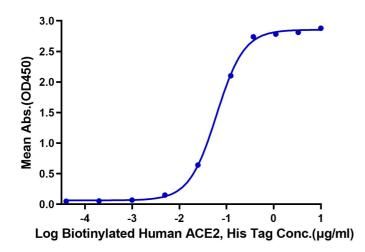
#### **ELISA Data**

# Biotinylated Human ACE2, His Tag ELISA 0.2µg SARS-COV-2 S1, His Tag Per Well



Immobilized SARS-COV-2 S1, His Tag at 2µg/ml (100µl/Well). Dose response curve for Biotinylated Human ACE2, His Tag with EC50 of 0.24µg/ml determined by ELISA.

# **Biotinylated Human ACE2, His Tag ELISA** 0.1μg SARS-COV-2 Spike RBD, His Tag Per Well



Immobilized SARS-COV-2 Spike RBD, His Tag at  $1\mu g/ml$  (100 $\mu l/well$ ) on the plate. Dose response curve for Biotinylated Human ACE2, His Tag with the EC50 of  $0.06\mu g/ml$  determined by ELISA.