

PXMP2 Antibody (Center)

Affinity Purified Rabbit Polyclonal Antibody (Pab) Catalog # AP9872c

Specification

PXMP2 Antibody (Center) - Product Information

Application WB, FC,E **Primary Accession Q9NR77** Reactivity Human Host **Rabbit** Clonality **Polvclonal** Isotype Rabbit Ig Calculated MW 22253 Antigen Region 40-68

PXMP2 Antibody (Center) - Additional Information

Gene ID 5827

Other Names

Peroxisomal membrane protein 2, 22 kDa peroxisomal membrane protein, PXMP2, PMP22

Target/Specificity

This PXMP2 antibody is generated from rabbits immunized with a KLH conjugated synthetic peptide between 40-68 amino acids from the Central region of human PXMP2.

Dilution

WB~~1:1000 FC~~1:10~50

Format

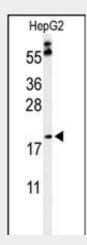
Purified polyclonal antibody supplied in PBS with 0.09% (W/V) sodium azide. This antibody is purified through a protein A column, followed by peptide affinity purification.

Storage

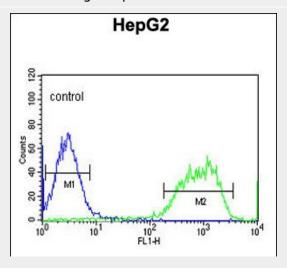
Maintain refrigerated at 2-8°C for up to 2 weeks. For long term storage store at -20°C in small aliquots to prevent freeze-thaw cycles.

Precautions

PXMP2 Antibody (Center) is for research use



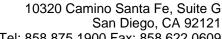
Western blot analysis of PXMP2 Antibody (Center) (Cat. #AP9872c) in HepG2 cell line lysates (35ug/lane). PXMP2 (arrow) was detected using the purified Pab.

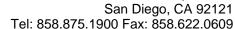


PXMP2 Antibody (Center) (Cat. #AP9872c) flow cytometric analysis of HepG2 cells (right histogram) compared to a negative control cell (left histogram).FITC-conjugated goat-anti-rabbit secondary antibodies were used for the analysis.

PXMP2 Antibody (Center) - References

Nestler, M., et al. Mol. Cell. Biochem. 287 (1-2), 147-155 (2006)







only and not for use in diagnostic or therapeutic procedures.

Brosius, U., et al. J. Biol. Chem. 277(1):774-784(2002) Sacksteder, K.A., et al. J. Cell Biol. 148(5):931-944(2000)

PXMP2 Antibody (Center) - Protein Information

Name PXMP2

Synonyms PMP22

Function

Seems to be involved in pore-forming activity and may contribute to the unspecific permeability of the peroxisomal membrane.

Cellular Location

Peroxisome membrane; Multi-pass membrane protein.

PXMP2 Antibody (Center) - Protocols

Provided below are standard protocols that you may find useful for product applications.

- Western Blot
- Blocking Peptides
- Dot Blot
- Immunohistochemistry
- Immunofluorescence
- <u>Immunoprecipitation</u>
- Flow Cytomety
- Cell Culture