

SOX30 Antibody (Center)

Affinity Purified Rabbit Polyclonal Antibody (Pab) Catalog # AP13890c

Specification

SOX30 Antibody (Center) - Product Information

Application WB,E
Primary Accession 094993

Other Accession <u>Q8CGW4</u>, <u>Q8WNV5</u>,

NP_848511.1, NP_008948.1

Reactivity Human

Predicted Monkey, Mouse

Host Rabbit
Clonality Polyclonal
Isotype Rabbit Ig
Calculated MW 81854
Antigen Region 372-400

SOX30 Antibody (Center) - Additional Information

Gene ID 11063

Other Names

Transcription factor SOX-30, SOX30

Target/Specificity

This SOX30 antibody is generated from rabbits immunized with a KLH conjugated synthetic peptide between 372-400 amino acids from the Central region of human SOX30.

Dilution

WB~~1:1000

Format


Purified polyclonal antibody supplied in PBS with 0.09% (W/V) sodium azide. This antibody is purified through a protein A column, followed by peptide affinity purification.

Storage

Maintain refrigerated at 2-8°C for up to 2 weeks. For long term storage store at -20°C in small aliquots to prevent freeze-thaw cycles.

Precautions

SOX30 Antibody (Center) is for research use



SOX30 Antibody (Center) (Cat. #AP13890c) western blot analysis in NCI-H292 cell line lysates (35ug/lane). This demonstrates the SOX30 antibody detected the SOX30 protein (arrow).

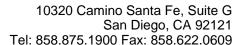
SOX30 Antibody (Center) - Background

This gene encodes a member of the SOX (SRY-related HMG-box) family of transcription factors involved in the regulation of embryonic development and in the determination of the cell fate.

The encoded protein may act as a transcriptional regulator after forming a protein complex with other proteins. The protein may be involved in the differentiation of developing male germ cells. Two transcript variants encoding distinct isoforms have been identified for this gene.

SOX30 Antibody (Center) - References

Fan, B.J., et al. Invest. Ophthalmol. Vis. Sci. 49(5):1886-1897(2008) Koopman, P., et al. Gene 328, 177-186 (2004): Bullejos, M., et al. Genetica 110(2):157-162(2000)





only and not for use in diagnostic or therapeutic procedures.

Osaki, E., et al. Nucleic Acids Res. 27(12):2503-2510(1999)

SOX30 Antibody (Center) - Protein Information

Name SOX30

Function

Acts as both a transcriptional activator and repressor (PubMed: 10359848, PubMed: 29739711). Binds to the DNA sequence 5'-ACAAT- 3' and shows a preference for quanine residues surrounding this core motif (PubMed: <a hre f="http://www.uniprot.org/citations/103598 48" target=" blank">10359848). Binds to its own promoter and activates its own transcription (By similarity). Required to activate the expression of postmeiotic genes involved in spermiogenesis (By similarity). Binds to the promoter region of CTNNB1 and represses its transcription which leads to inhibition of Wnt signaling (PubMed:29739711). Also inhibits Wnt signaling by binding to the CTNNB1 protein, preventing interaction of CTNNB1 with TCF7L2/TCF4 (PubMed: 29739711).

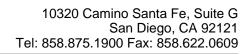
Cellular Location

Nucleus. Cytoplasm Note=Enriched at the chromocenter. {ECO:0000250|UniProtKB:Q8CGW4}

SOX30 Antibody (Center) - Protocols

Provided below are standard protocols that you may find useful for product applications.

- Western Blot
- Blocking Peptides
- Dot Blot
- Immunohistochemistry
- Immunofluorescence
- Immunoprecipitation
- Flow Cytomety





• Cell Culture