





Abbexa Ltd, Innovation Centre, Cambridge Science Park, Cambridge, CB4 0EY, UK Telephone: +44 (0) 1223 755950 - Fax: +44 (0) 1223 755951 - E-Mail: info@abbexa.com

## **Coagulation Factor II (F2) Antibody**

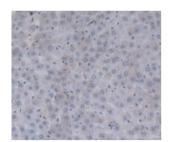
Catalogue No.:abx131874



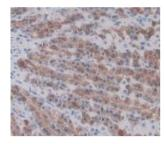
Western blot analysis of (1) Rat Serum and (2) Rat Liver Tissue.



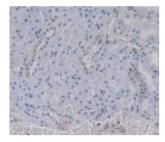
Western blot analysis of recombinant Rat F2.



IHC-P analysis of Rat Liver Tissue, with DAB staining.



IHC-P analysis of Rat Stomach Tissue, with DAB staining.



IHC-P analysis of Rat Kidney Tissue, with DAB staining.

Coagulation Factor II Antibody is a Mouse Monoclonal against Coagulation Factor II.



## **DATASHEET**

Abbexa Ltd, Innovation Centre, Cambridge Science Park, Cambridge, CB4 0EY, UK Telephone: +44 (0) 1223 755950 - Fax: +44 (0) 1223 755951 - E-Mail: info@abbexa.com

Target: Coagulation Factor II (F2) Reactivity: Rat Host: Mouse Clonality: Monoclonal **Tested Applications:** WB, IHC, IF/ICC, IP Recommended dilutions: Optimal dilutions/concentrations should be determined by the end user. Immunogen: Ser201-Arg323 **Purification:** Protein A + Protein G affinity chromatography. Form: Liquid Conjugation: Unconjugated Store at 4 °C for frequent use. Aliquot and store at -20 °C for one year. Avoid repeated freeze/thaw Storage: cycles. **Swiss Prot:** P18292 **Buffer:** PBS, pH 7.4, containing 0.02% NaN3, 50% glycerol. Note: This product is for research use only.