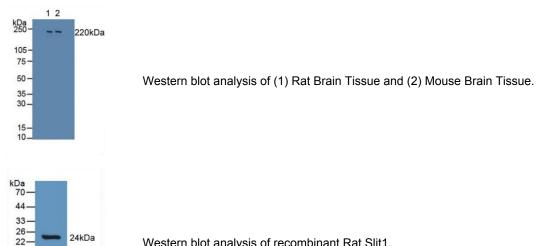


Abbexa Ltd, Innovation Centre, Cambridge Science Park, Cambridge, CB4 0EY, UK Telephone: +44 (0) 1223 755950 - Fax: +44 (0) 1223 755951 - E-Mail: info@abbexa.com

DATASHEET

Slit Homolog 1 (Slit1) Antibody

Catalogue No.:abx101380

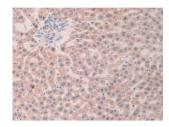




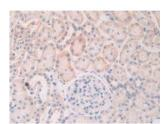
18-14-10

Western blot analysis of recombinant Rat Slit1.

IHC-P analysis of Rat Heart Tissue, with DAB staining.



IHC-P analysis of Rat Liver Tissue, with DAB staining.

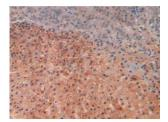


IHC-P analysis of Rat Kidney Tissue, with DAB staining.



Abbexa Ltd, Innovation Centre, Cambridge Science Park, Cambridge, CB4 0EY, UK Telephone: +44 (0) 1223 755950 - Fax: +44 (0) 1223 755951 - E-Mail: info@abbexa.com

DATASHEET



IHC-P analysis of Rat Adrenal Gland Tissue, with DAB staining.

Polyclonal Antibody to Slit Homolog 1 (Slit1).

Target:	Slit Homolog 1 (Slit1)
Reactivity:	Rat
Host:	Rabbit
Clonality:	Polyclonal
Tested Applications:	WB, IHC, IF/ICC, IP
Recommended dilutions	: Optimal dilutions/concentrations should be determined by the end user.
Immunogen:	Slit1 (Pro308-Ala512)
Purification:	Antigen-specific affinity chromatography followed by Protein A affinity chromatography.
Form:	Liquid
Conjugation:	Unconjugated
Storage:	Store at 4 °C for frequent use. Aliquot and store at -20 °C for one year. Avoid repeated freeze/thaw cycles.
Swiss Prot:	<u>088279</u>
Buffer:	0.01 M PBS, pH 7.4, containing 0.05% Proclin-300, 50% glycerol.
Note:	This product is for research use only.