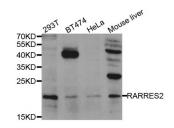




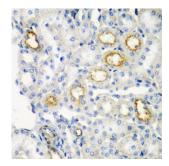
Abbexa Ltd, Innovation Centre, Cambridge Science Park, Cambridge, CB4 0EY, UK Telephone: +44 (0) 1223 755950 - Fax: +44 (0) 1223 755951 - E-Mail: info@abbexa.com

Retinoic Acid Receptor Responder Protein 2 (RARRES2) Antibody

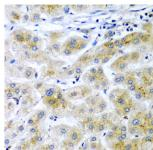
Catalogue No.:abx005282



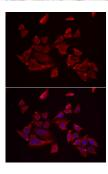
Western blot analysis of extracts of various cell lines, using RARRES2 antibody (abx005282) at 1/1000 dilution.



Immunohistochemistry of paraffin-embedded rat kidney using RARRES2 antibody (abx005282) at dilution of 1/200 (40x lens).



Immunohistochemistry of paraffin-embedded human liver cancer using RARRES2 antibody (abx005282) at dilution of 1/200 (40x lens).



Immunofluorescence analysis of MCF-7 cells using RARRES2 antibody (abx005282). Blue: DAPI for nuclear staining.

RARRES2 Antibody is a Rabbit Polyclonal antibody against RARRES2. This gene encodes a secreted chemotactic protein that initiates chemotaxis via the ChemR23 G protein-coupled seven-transmembrane domain ligand. Expression of this gene is upregulated by the synthetic retinoid tazarotene and occurs in a wide variety of tissues. The active protein has several roles, including that as an adipokine, and is truncated on both termini from the proprotein.

Target: RARRES2



DATASHEET

Abbexa Ltd, Innovation Centre, Cambridge Science Park, Cambridge, CB4 0EY, UK Telephone: +44 (0) 1223 755950 - Fax: +44 (0) 1223 755951 - E-Mail: info@abbexa.com

Reactivity: Human, Mouse, Rat

Host: Rabbit

Clonality: Polyclonal

Tested Applications: WB, IHC, IF/ICC

Recommended dilutions: WB: 1/500 - 1/2000, IHC: 1/50 - 1/200, IF/ICC: 1/50 - 1/100. Optimal dilutions/concentrations

should be determined by the end user.

Immunogen: Recombinant protein of human RARRES2.

Purification: Affinity purified.

Form: Liquid

Isotype: IgG

Conjugation: Unconjugated

Storage: Aliquot and store at -20 °C. Avoid repeated freeze/thaw cycles.

Molecular Weight: Calculated MW: 18 kDa

Observed MW: 19 kDa

Swiss Prot: Q99969

GeneID: <u>5919</u>

Gene Symbol: RARRES2

Concentration: > 1 mg/ml

Buffer: PBS, pH 7.3, 0.02% sodium azide, 50% glycerol.

Note: This product is for research use only.