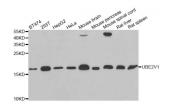




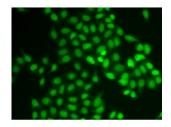
Abbexa Ltd, Innovation Centre, Cambridge Science Park, Cambridge, CB4 0EY, UK Telephone: +44 (0) 1223 755950 - Fax: +44 (0) 1223 755951 - E-Mail: info@abbexa.com

## **Ubiquitin-Conjugating Enzyme E2 Variant 1 (UBE2V1) Antibody**

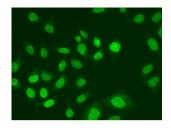
Catalogue No.:abx004828



Western blot analysis of extracts of various cell lines, using UBE2V1 antibody (abx004828) at 1/1000 dilution.



Immunofluorescence analysis of U2OS cells using UBE2V1 antibody (abx004828).



Immunofluorescence analysis of A549 cells using UBE2V1 antibody (abx004828).

UBE2V1 Antibody is a Rabbit Polyclonal antibody against UBE2V1. Ubiquitin-conjugating E2 enzyme variant proteins constitute a distinct subfamily within the E2 protein family. They have sequence similarity to other ubiquitin-conjugating enzymes but lack the conserved cysteine residue that is critical for the catalytic activity of E2s. The protein encoded by this gene is located in the nucleus and can cause transcriptional activation of the human FOS proto-oncogene. It is thought to be involved in the control of differentiation by altering cell cycle behavior. Alternatively spliced transcript variants encoding multiple isoforms have been described for this gene, and multiple pseudogenes of this gene have been identified. Co-transcription of this gene and the neighboring upstream gene generates a rare transcript (Kua-UEV), which encodes a fusion protein comprised of sequence sharing identity with each individual gene product.

Target: UBE2V1

Reactivity: Human, Mouse, Rat

Host: Rabbit

Clonality: Polyclonal



## **DATASHEET**

Abbexa Ltd, Innovation Centre, Cambridge Science Park, Cambridge, CB4 0EY, UK Telephone: +44 (0) 1223 755950 - Fax: +44 (0) 1223 755951 - E-Mail: info@abbexa.com

Tested Applications: WB, IF/ICC

Recommended dilutions: WB: 1/500 - 1/2000, IF/ICC: 1/10 - 1/100. Optimal dilutions/concentrations should be determined

by the end user.

**Immunogen:** Recombinant protein of human UBE2V1.

**Purification:** Affinity purified.

Form: Liquid

Isotype: IgG

Conjugation: Unconjugated

**Storage:** Aliquot and store at -20 °C. Avoid repeated freeze/thaw cycles.

Molecular Weight: Calculated MW: 11 kDa/16 kDa/19 kDa/25 kDa

Observed MW: 16 kDa

Swiss Prot: Q13404

GeneID: <u>7335</u>

Gene Symbol: UBE2V1

Concentration: > 1 mg/ml

**Buffer:** PBS, pH 7.3, 0.02% sodium azide, 50% glycerol.

**Note:** This product is for research use only.