




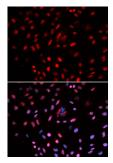
Abbexa Ltd, Innovation Centre, Cambridge Science Park, Cambridge, CB4 0EY, UK Telephone: +44 (0) 1223 755950 - Fax: +44 (0) 1223 755951 - E-Mail: info@abbexa.com

DNA Polymerase Delta 1, Catalytic Subunit (POLD1) Antibody

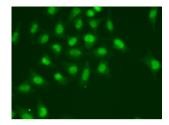
Catalogue No.:abx004069



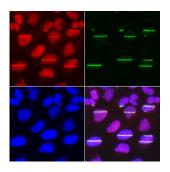
Western blot analysis of extracts of various cell lines, using POLD1 antibody (abx004069) at 1/1000 dilution.



Immunofluorescence analysis of U2OS cells using POLD1 antibody (abx004069). Blue: DAPI for nuclear staining.



Immunofluorescence analysis of A549 cells using POLD1 antibody (abx004069).



Immunofluorescence analysis of U2OS cells using POLD1 antibody (abx004069). Green gamma H2AX (phospho S139) used for DNA damage marker. Blue: DAPI for nuclear staining. Cells were treated by UV-A laser.

POLD1 Antibody is a Rabbit Polyclonal antibody against POLD1. This gene encodes the 125-kDa catalytic subunit of DNA polymerase delta. DNA polymerase delta possesses both polymerase and 3' to 5' exonuclease activity and plays a critical role in DNA replication and repair. Alternatively spliced transcript variants have been observed for this gene, and a pseudogene of this gene is located on the long arm of chromosome 6.

Target: POLD1



DATASHEET

Abbexa Ltd, Innovation Centre, Cambridge Science Park, Cambridge, CB4 0EY, UK Telephone: +44 (0) 1223 755950 - Fax: +44 (0) 1223 755951 - E-Mail: info@abbexa.com

Reactivity: Human, Mouse, Rat Host: Rabbit Clonality: Polyclonal **Tested Applications:** WB, IHC, IF/ICC Recommended dilutions: WB: 1/500 - 1/2000, IHC: 1/50 - 1/200, IF/ICC: 1/50 - 1/200. Optimal dilutions/concentrations should be determined by the end user. Immunogen: Recombinant protein of human POLD1. **Purification:** Affinity purified. Form: Liquid Isotype: IgG Conjugation: Unconjugated Aliquot and store at -20 °C. Avoid repeated freeze/thaw cycles. Storage: **Molecular Weight:** Calculated MW: 123 kDa Observed MW: 130 kDa **Swiss Prot:** P28340 GeneID: 5424 Gene Symbol: POLD1 **Concentration:** > 1 mg/ml **Buffer:** PBS, pH 7.3, 0.02% sodium azide, 50% glycerol.

This product is for research use only.

Note: